

News

- Exploring Differences Among Sectional and Roller Doors

 Exploring Differences Among Sectional and Roller Doors Distinguishing

 Features of Modern and Traditional Styles Characteristics of Carriage

 House Style Garage Doors Identifying Unique Aspects of Contemporary

 Designs Understanding Factors that Influence Style Selection Visual

 Aspects of Window Inserts in Door Designs Suitability of Certain Styles for

 Various Home Exteriors Evaluating Popular Configurations for Residential

 Use Common Considerations for Matching Door Styles Exploring


 Minimalist Influences in Garage Door Aesthetics Approaches to

 Integrating Garage Door Style with Architecture Factors Affecting Long

 Term Satisfaction with Chosen Style
- Key Functions of Smart Enabled Garage Door Openers
 Key Functions of Smart Enabled Garage Door Openers Connecting
 Garage Doors to Home Automation Systems Steps for Integrating
 Smartphone Access Controls Evaluating Compatibility with Wifi
 Enabled Devices Reviewing Basic Security Features in Smart Openers
 Adjusting Remote Settings for Personalized Access Understanding
 Software Updates for Connected Systems Options for Voice Controlled
 Garage Door Operation Methods for Troubleshooting Connectivity
 Issues Exploring Timers and Scheduling Functions Ensuring Privacy

and Data Security in Smart Door Systems Adapting Traditional Doors for Modern Automation

About Us



devices into our everyday lives has become increasingly common. Among these innovations are smart garage doors, which offer homeowners unparalleled convenience and control over their home access systems. However, with these advantages come significant privacy concerns that must be addressed to ensure the security of sensitive personal data.

Smart garage doors operate through internet connectivity, allowing users to open and close their garage remotely via smartphone apps or voice commands. While this functionality provides a new level of ease and flexibility, it also introduces

vulnerabilities that can be exploited by malicious actors. One of the primary privacy concerns is unauthorized access. Hackers may exploit weak passwords or unpatched software to gain control over the system, potentially leading to unauthorized entry into the home.

Moreover, smart garage doors often collect data about user habits and routinessuch as when residents typically leave or return home. Proper tensioning of garage door springs helps maintain door balance **liftmaster garage door repair** wood. This information can be valuable not only for personalized services but also for cybercriminals who might use it to plan break-ins when they know no one is home. Therefore, safeguarding this data from being intercepted or misused is crucial in maintaining user privacy.

Another significant concern is data transmission security. As smart garage doors communicate with remote servers and apps over wireless networks, there is always a risk that sensitive information could be intercepted during transmission. Without robust encryption protocols in place, user credentials and other private information may be exposed to eavesdroppers.

Furthermore, many smart door systems rely on third-party service providers for cloud storage solutions and app functionalities. This dependency raises questions about how these companies handle user data-whether they adhere to stringent privacy policies or inadvertently expose information through inadequate security measures.

To address these challenges, manufacturers of smart garage doors need to prioritize cybersecurity in their design process. Implementing strong encryption standards for data transmission and ensuring regular software updates can significantly reduce the risk of unauthorized access and data breaches.

Moreover, educating consumers on best practices-such as using complex passwords and enabling two-factor authentication-can empower them to take an active role in protecting their own privacy.

In conclusion, while smart garage doors offer exciting possibilities for modern homes, they also bring forth critical privacy concerns that cannot be overlooked.

By focusing on enhancing security measures and promoting consumer awareness, we can enjoy the benefits of these advanced systems without compromising our personal safety and privacy. As we continue to embrace technological advancements in our daily lives, ensuring robust privacy protections will remain an essential aspect of sustainable innovation in smart door systems.

In an era where the Internet of Things (IoT) has made its way into every nook and cranny of our daily lives, smart door technologies are becoming increasingly popular. These innovative systems promise unparalleled convenience and security by allowing homeowners to control access to their homes remotely through smartphones or other devices. However, as with any technology that handles sensitive information, ensuring privacy and data security in smart door systems is paramount.

One of the primary challenges in safeguarding these systems is the sheer volume of data they generate and transmit. Smart doors often collect a plethora of information ranging from access logs to video feeds, which can be invaluable for security purposes but also pose significant privacy risks if not properly secured. The potential for unauthorized access to this data can lead to severe consequences including burglary, identity theft, or even targeted attacks on individuals.

Moreover, many smart door systems rely on cloud-based services for data storage and processing. While cloud computing offers scalability and ease of access, it also introduces vulnerabilities related to data breaches and cyberattacks. Ensuring that these platforms employ robust encryption methods is essential in protecting user data from malicious actors who might exploit weaknesses in the system.

Another challenge lies in the integration of smart doors with other IoT devices within a smart home ecosystem. This interconnectedness can create complex networks that are difficult to secure comprehensively. A vulnerability in one device could potentially compromise the entire network, making it imperative that manufacturers adopt stringent security protocols across all devices.

User awareness also plays a critical role in maintaining data security. Many users may not be fully aware of the potential risks associated with smart door technologies or might neglect basic security practices such as regularly updating firmware or using strong passwords. Educating consumers about these best practices can significantly reduce the likelihood of unauthorized access.

Furthermore, regulatory frameworks around IoT devices are still evolving, which presents challenges for standardizing security measures across different manufacturers and models. Establishing clear guidelines and compliance standards will be crucial in ensuring that all stakeholders prioritize user privacy and data protection.

In conclusion, while smart door technologies offer remarkable advancements in home security and convenience, they also present unique challenges related to privacy and data protection. Addressing these challenges requires a multifaceted approach involving robust technical solutions, informed user practices, and comprehensive regulatory oversight. As we continue to embrace the conveniences offered by IoT innovations like smart doors, ensuring their secure implementation must remain at the forefront of technological development efforts.

Addressing repair needs for sectional versus roller garage doors

When it comes to addressing repair needs for garage doors, homeowners often find themselves at a crossroads when deciding between sectional and roller door systems.. Both types have their unique characteristics and serve specific purposes, making the selection of professional services an essential step in ensuring efficient repairs. Sectional garage doors are composed of horizontal panels that are connected by hinges.



Posted by on 2025-01-01

Balancing aesthetics and functionality in garage door style repairs

In the realm of garage door design and repair, the future is being shaped by an increasing emphasis on balancing aesthetics with functionality.. As homeowners seek to enhance curb appeal while ensuring practicality, this dual focus is reshaping how we think about garage doors. Traditionally, garage doors were viewed primarily as utilitarian structures—meant to secure vehicles and storage items from external elements.



Posted by on 2025-01-01

Common repair issues with traditional garage door styles

Garage doors, often overlooked yet crucial elements of our homes, serve not only as entry points but also as vital components of our property's aesthetic and security..

Traditional garage door styles, such as those made from wood or steel panels, are renowned for their classic appeal and robustness.



Posted by on 2025-01-01

Material Choices and Durability: Discussion on common materials used for each type of door, their

durability, maintenance requirements, and impact on longevity.

In the age of interconnected devices, smart garage systems have emerged as a convenient and innovative solution for homeowners. These systems allow users to control and monitor their garage doors remotely, enhancing security and convenience. However, as with any technology that collects and transmits data, there is an inherent risk to user privacy. Ensuring privacy and data security in smart door systems is crucial to maintaining consumer trust and safeguarding sensitive information.

One of the primary best practices for protecting user privacy in smart garage systems is implementing robust encryption protocols. Data transmitted between the user's device and the smart garage system should be encrypted using strong algorithms to prevent unauthorized access or interception during transmission. This ensures that even if data is intercepted, it remains incomprehensible to malicious actors.

Another critical measure is ensuring secure authentication mechanisms. Users should be required to create strong, unique passwords for their accounts, combining letters, numbers, and special characters. Additionally, enabling two-factor authentication (2FA) provides an extra layer of security by requiring a second form of verification beyond just a password.


Manufacturers must also prioritize regular software updates and patches for their smart garage systems. Cyber threats are continually evolving, and vulnerabilities can emerge over time. By releasing timely updates, manufacturers can address these vulnerabilities promptly, reducing the risk of exploitation by hackers.

Transparency is another vital component in protecting user privacy. Manufacturers should clearly communicate what data is being collected from users' devices and how it will be used. Providing detailed privacy policies allows users to make informed decisions about whether they are comfortable with the level of data collection involved in using the smart garage system.

Furthermore, limiting data collection to only what is necessary can significantly enhance user privacy. Manufacturers should adopt a minimalist approach to data collection by gathering only essential information needed for the system's functionality while avoiding excessive or intrusive data harvesting practices.

Lastly, educating consumers about potential risks and best practices for securing their own devices enhances overall security. Users should be informed about safe internet practices such as recognizing phishing attempts or avoiding unsecured public Wi-Fi networks when accessing their smart garage systems remotely.

In conclusion, protecting user privacy in smart garage systems requires a multifaceted approach involving encryption protocols, secure authentication measures, regular software updates, transparency regarding data usage policies alongside minimalistic approaches towards data collection along with education on cybersecurity threats & solutions available at hand today! By adopting these best practices manufacturers safeguard not just individual consumers but also contribute towards building trust within this rapidly growing sector ultimately benefiting everyone involved including themselves too!



Insulation and Energy Efficiency: Evaluating the

insulation properties of sectional and roller doors and how they affect energy efficiency in a home or commercial setting.

In today's rapidly evolving technological landscape, smart door systems have become a staple in modern homes and businesses. These systems offer unparalleled convenience and enhanced security features that were once only imagined in science fiction. However, with the advent of such technology comes an increased risk to personal privacy and data security. Implementing robust security measures for data protection is not merely an option but a necessity to ensure the privacy and data security of these intelligent systems.

Smart door systems, by their nature, collect a wealth of sensitive data. This includes access logs, user preferences, and even video or audio recordings in some advanced models. Such information is invaluable not only to the homeowner for

monitoring purposes but also potentially to malicious actors who may seek to exploit vulnerabilities for unauthorized entry or identity theft. Therefore, safeguarding this data is paramount.

The foundation of robust security measures lies in encryption. Encrypting data ensures that even if it were intercepted during transmission or accessed without authorization, it would remain unintelligible without the decryption key.

Implementing end-to-end encryption can prevent unauthorized parties from eavesdropping on communications between a smart door system and its associated devices or applications.

Another critical aspect is authentication mechanisms. Utilizing multifactor authentication (MFA) significantly enhances security by requiring users to provide multiple forms of verification before gaining access to the system. This could include something they know (a password), something they have (a smartphone), or something they are (biometric verification like fingerprints). By incorporating MFA into smart door systems, one creates additional barriers against unauthorized access.

Moreover, regular software updates and patches play an indispensable role in maintaining robust security measures. Cyber threats are continually evolving; thus, manufacturers must consistently update their systems to address newly discovered vulnerabilities. Users should be encouraged-and systems should ideally be configured-to accept automatic updates that ensure their smart door system's defenses are current.

Additionally, educating users about best practices can not be overstated. Often, human error is a significant factor in security breaches. Providing users with guidelines on creating strong passwords, recognizing phishing attempts, and understanding privacy settings empowers them to take an active role in securing their own devices.

Lastly, considering third-party integrations within smart ecosystems necessitates careful scrutiny of how these extensions affect overall security posture. Ensuring that all connected devices uphold similar standards of data protection prevents potential backdoors into the system via less secure peripherals.

In conclusion, as we embrace the conveniences offered by smart door systems, it is crucial not to overlook the importance of implementing robust security measures for data protection. Through encryption technologies, multifactor authentication methods, timely software updates, user education initiatives, and vigilant management of third-party integrations-smart home environments can achieve a balance between innovation and impenetrable defense mechanisms ensuring both privacy and peace of mind for users worldwide.

Security Features: Analyzing the security features inherent to sectional versus roller doors, including locking mechanisms and resistance to forced entry.

In an era where smart technology is transforming our homes into interconnected networks of convenience, security stands as a paramount concern. This is particularly true for smart garage doors, which often serve as both a critical access point to the home and a repository of sensitive personal data. As we delve into the topic of ensuring privacy and data security in smart door systems, two fundamental technologies emerge as pivotal: encryption and authentication.

Encryption serves as the cornerstone of data security in smart garage doors. At its core, encryption involves converting information into a code that can only be deciphered with a specific key. For smart garage systems, this means that any communication between the door and associated devices-such as smartphones or control panels-is transformed into unreadable gibberish to anyone lacking proper authorization. This ensures that even if cybercriminals intercept these signals, they cannot extract any meaningful information from them.

The role of encryption extends beyond mere data protection; it also fosters trust among users. Knowing that their private information is shielded by robust cryptographic measures gives homeowners confidence in their system's integrity. For manufacturers, implementing strong encryption protocols is not just about compliance with industry standards but also about maintaining customer loyalty in an increasingly competitive market.

Complementing encryption is authentication, another pillar crucial to safeguarding smart garage doors. Authentication verifies the identity of users attempting to gain access to the system, ensuring that only authorized individuals can operate it. In practice, this might involve inputting a password on a smartphone app or utilizing biometric identifiers such as fingerprints or facial recognition.

Effective authentication mechanisms prevent unauthorized access attempts by adding layers of verification before entry is granted. Two-factor authentication (2FA), for instance, combines something users know (a password) with something they have (a mobile device) or something they are (biometric data). This dual-

layer approach significantly reduces the risk of breaches since compromising one factor alone does not grant entry.

Together, encryption and authentication form a formidable defense against potential threats targeting smart garage doors. They work symbiotically: while encryption secures the data itself from interception and tampering, authentication ensures that only legitimate users can initiate communications within that encrypted environment.

However, these technologies are not infallible when applied in isolation or without regular updates. The rapidly evolving landscape of cybersecurity demands continuous innovation and vigilance from manufacturers and consumers alike.

Regular software updates are essential to patch vulnerabilities and enhance existing security measures.

In conclusion, as we continue to embrace the conveniences offered by smart home devices like garage doors, we must also remain proactive in protecting them against emerging threats. Encryption and authentication stand at the forefront of these efforts-guardians preserving our privacy amidst an ever-connected world. Through diligent implementation and ongoing advancements in these areas, we can ensure that our smart systems remain secure sanctuaries rather than gateways for exploitation.



Cost Comparison: Breaking down the initial costs, long-

term value, maintenance expenses, and potential return on investment for each door type.

In an era where technology pervades every aspect of our daily lives, smart door systems have emerged as a popular choice for enhancing home security and convenience. These systems offer the ability to control access to one's home remotely, monitor activity in real-time, and receive notifications about unauthorized attempts. However, with great technological advancements come significant responsibilities, particularly concerning privacy and data security. The importance of regular software updates and vulnerability assessments cannot be overstated in ensuring these aspects are robustly upheld.

Smart door systems are essentially IoT devices that rely heavily on software to function effectively. They collect and process a wealth of data-from entry logs to video footage-making them attractive targets for cybercriminals seeking sensitive information. Regular software updates play a crucial role in safeguarding this data

by patching vulnerabilities that could be exploited by hackers. Manufacturers frequently release updates to address newly discovered security flaws or bugs that might compromise the system's integrity. Without these updates, users risk leaving their smart door systems exposed to potential breaches.

Moreover, software updates often bring enhancements that improve system performance, introduce new features, or optimize existing ones. These improvements can significantly boost the overall user experience while simultaneously fortifying security measures. For instance, an update might include advanced encryption protocols or two-factor authentication capabilities that strengthen access controls. By keeping their smart door systems up-to-date, homeowners can ensure they benefit from both enhanced functionality and reinforced protection against evolving threats.

In addition to regular software updates, conducting vulnerability assessments is imperative for maintaining privacy and data security in smart door systems. Vulnerability assessments involve systematically evaluating the system to identify weaknesses before malicious actors can exploit them. This proactive approach allows manufacturers and users alike to understand potential risks better and take necessary precautions.

These assessments typically simulate various attack scenarios to test how the system responds under different conditions. By doing so, they provide valuable insights into areas requiring immediate attention or improvement. Furthermore, vulnerability assessments help verify whether implemented security measures are

effective or need adjustments based on emerging trends in cyber threats.

By regularly updating software and performing thorough vulnerability assessments, homeowners can create a resilient defense against intrusions into their smart door systems-a defense vital not only for protecting property but also for safeguarding personal privacy.

Ultimately, embracing these practices is essential as we continue integrating smarter technologies into our lives; neglecting them could result in dire consequences such as unauthorized access or data leaks which may lead not just financial losses but emotional distress too due breach trust between consumer developer relationship

As more households adopt connected devices like smart doors it becomes increasingly important place emphasis prioritizing safety through diligent maintenance rigorous assessment routines thereby ensuring peace mind knowing one's home secure sanctuary amidst digital age complexities

In the modern age of interconnected devices, smart door systems have emerged as a convenient and efficient way to enhance home security. These advanced systems offer features such as remote access, real-time monitoring, and automated locking mechanisms, all designed to provide homeowners with peace of mind. However, the integration of these technologies also brings forth significant concerns regarding privacy and data security. It is crucial for consumers to be aware of the potential risks associated with smart door systems and to educate themselves on strategies for mitigating these risks.

Consumer awareness begins with understanding the types of data that smart door systems collect. Typically, these systems gather information such as entry and exit times, video or audio recordings from integrated cameras or microphones, and user identification details like passwords or biometric data. While this information is essential for the functionality of smart doors, it also poses a risk if accessed by unauthorized individuals. Data breaches could lead to severe privacy violations or even provide criminals with insights into a homeowner's daily routines.

To mitigate these risks, consumers must prioritize robust security measures when selecting and configuring their smart door systems. One foundational strategy is ensuring that all devices are protected by strong passwords or passphrases. Users should avoid default settings that often come with basic security protocols and instead opt for complex combinations that incorporate letters, numbers, and special characters.

Additionally, enabling two-factor authentication (2FA) adds an extra layer of protection by requiring a second form of verification before granting access. This approach significantly reduces the likelihood of unauthorized access even if login credentials are compromised.


Regular software updates are another critical aspect of maintaining data security in smart door systems. Manufacturers frequently release patches to address vulnerabilities in their software; thus, keeping firmware up-to-date ensures that known loopholes are closed promptly.

Moreover, consumers must exercise caution when connecting their smart door system to other IoT devices within their network. Each additional connection can introduce potential entry points for cyber threats. It is advisable to isolate sensitive devices on separate networks where possible and utilize advanced firewall settings to monitor incoming traffic effectively.

Education plays an indispensable role in sustaining long-term privacy protection for users of smart door systems. Consumers should familiarize themselves with best practices in cybersecurity through resources offered by organizations specializing in digital safety education programs. Workshops conducted by local community centers or online courses can provide valuable insights into protecting personal information against evolving cyber threats.

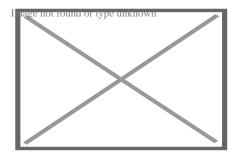
Furthermore, engaging actively with product documentation provided by manufacturers allows users not only to better understand how their device operates but also empowers them with knowledge about specific features designed explicitly for enhancing security measures within those products.

In conclusion, while smart door systems offer unparalleled convenience and improved home security options compared to traditional methods-they necessitate heightened consumer awareness around privacy risks inherent within these technologies along-with adoption strategic mitigative actions aimed at safeguarding personal data integrity over time effectively leveraging available educational resources ultimately fortifying overall resilience against emerging challenges posed across ever-evolving digital landscapes we inhabit today!



About jackshaft

For the locomotive component, see Jackshaft (locomotive).



A two-pulley jackshaft redirecting belt power from horizontal to vertical.

A **jackshaft**, also called a *countershaft*, is a common mechanical design component used to transfer or synchronize rotational force in a machine. A jackshaft is often just a short stub with supporting bearings on the ends and two pulleys, gears, or cranks attached to it. In general, a jackshaft is any shaft that is used as an intermediary transmitting power from a driving shaft to a driven shaft.

History

[edit]

Jackshaft

[edit]

The oldest uses of the term *jackshaft* appear to involve shafts that were intermediate between water wheels or stationary steam engines and the line shafts of 19th century mills. $[^1][^2]$ In these early sources from New England mills in 1872 and 1880, the term "*jack shaft*" always appears in quotes. Another 1872 author wrote: "Gear wheels are used in England to transmit the power of the engine to what is usually called the jack shaft." $[^3]$ By 1892, the quotes were gone, but the use remained the same. $[^4]$

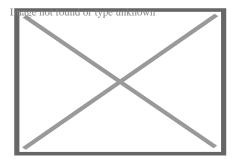
The pulleys on the jackshafts of mills or power plants were frequently connected to the shaft with clutches. For example, in the 1890s, the generating room of the Virginia Hotel in Chicago had two Corliss engines and five dynamos, linked through a jackshaft. Clutches on the jackshaft pulleys allowed any or all of the dynamos to be driven by either or both of the engines. [5] With

the advent of chain-drive vehicles, the term *jackshaft* was generally applied to the final intermediate shaft in the drive train, either a chain driven shaft driving pinions that directly engaged teeth on the inside of the rims of the drive wheels, $\begin{bmatrix} 6 \end{bmatrix} \begin{bmatrix} 7 \end{bmatrix}$ or the output shaft of the transmission/differential that is linked by chain to the drive wheels. $\begin{bmatrix} 8 \end{bmatrix}$

One of the first uses of the term *jackshaft* in the context of railroad equipment was in an 1890 patent application by Samuel Mower. In his electric-motor driven railroad truck, the motor was geared to a jackshaft mounted between the side frames. A sliding dog clutch inside the jackshaft was used to select one of several gear ratios on the chain drive to the driven axle. [9] Later railroad jackshafts were generally connected to the driving wheels using side rods (see jackshaft (locomotive) for details).

Countershaft

[edit]



A PTO shaft or jackshaft with a protective shield to prevent entanglement.

The term *countershaft* is somewhat older. In 1828, the term was used to refer to an intermediate horizontal shaft in a gristmill driven through gearing by the waterwheel and driving the millstones through bevel gears.[¹⁰] An 1841 textbook used the term to refer to a short shaft driven by a belt from the line shaft and

driving the spindle of a lathe through additional belts. The countershaft and the lathe spindle each carried cones of different-diameter pulleys for speed control. [11] In 1872, this definition was given: "The term countershaft is applied to all shafts driven from the main line [shaft] when placed at or near the machines to be driven ..." [3]

Modern uses

Modern jackshafts and countershafts are often hidden inside large machinery as components of the larger overall device.

In farm equipment, a spinning output shaft at the rear of the vehicle is commonly referred to as the *power take-off* or PTO, and the power-transfer shaft connected to it is commonly called a *PTO shaft*, but is also a jackshaft.

See also

[edit]

- Drive shaft
- Layshaft

References

[edit]

- 1. A James Emerson, Report of Water-Wheel Tests at Lowell and Other Places, Journal of the Franklin Institute, Vol. LXIII, No. 3 (March, 1872); pages 177-178.
- A Holyoke Warter Power Co., Experiments with Gears, Belts and Draft Tubes, Holyoke Hydrodynamic Experiments, Weaver Shipman and Co., Springfield, Mass., 1880; pages 73-76.
- 3. ^ *a b* Coleman Sellers, Transmission of Motion, Journal of the Franklin Institute, Vol. LXIV, No. 5 (Nov. 1872); pages 305-319, *countershaft* is defined

- on page 314, jack shaft on page 316.
- 4. A Robert Grimshaw, Drive for Power Transmission, Cassier's Magazine Vol. II, No. 9 (July 1892); pages 219–224, see particularly figure 1 and the discussion of it on pages 223–224.
- 5. A John J. Flather, Rope-Driving: A treatise on the transmission of power by means of fibrous ropes, Wiley, New York, 1895; pages 42-43. Fig. 21 shows part of the jack-shaft.
- 6. ^ The Darling Steam Carriage, The Horseless Age, Vol. 5, No. 2 (Oct. 11, 1899); page 6.
- 7. A Some New American Steam Carriages, The Motor Car Journal, Vol I, No. 36 (Nov. 10, 1899); page 565.
- 8. ^ The Grout Steam Tonneau, Cycle and Automobile Trade Journal Vol II, No. 8 (Feb 1, 1902) ;pages 55-56.
- 9. A Samuel E. Mower, Electric-Motor Mechanism, U.S. patent 450,970, issued Apr. 21, 1891.
- 10. A James Hindman and William Hindman, Improvement in the Grist Mill, The American Journal of Improvements in the Useful Arts and Mirror of the Patent Office in the United States, Vol I, No. 3 (July, Aug. and Sept. 1828); page 324. This reads like a patent application, there is no record of a corresponding patent.
- 11. A Robert Willis, Part the Third, Chapter II -- To Alter the Velocity Ratio by Determinate Changes, Principles of Mechanism Designed for the Use of Students in the Universities and for Engineering Students Generally, John W. Parker, London, 1841; page 433.

About Overhead Door Company of Joliet

Photo

| Photo | | | |
|---------------------------------|--|--|--|
| Image not found or type unknown | | | |
| Photo | | | |
| Image not found or type unknown | | | |
| Photo | | | |
| Image not found or type unknown | | | |
| Photo | | | |
| Image not found or type unknown | | | |
| Photo | | | |
| Image not found or type unknown | | | |
| Photo | | | |
| Image not found or type unknown | | | |
| Photo | | | |

Image not found or type unknown

Photo

Image not found or type unknown

Things To Do in Will County

Photo

Image not found or type unknown

Route 66 Experience Sign

| 3.7 (3) |
|-----------------------------------|
| Photo |
| |
| |
| |
| Image not found or type unknown |
| Joliet Area Historical Museum |
| 4.6 (679) |
| Photo |
| |
| |
| |
| |
| Image not found or type unknown |
| Lake Renwick Heron Rookery Nature |
| Preserve |
| 4.6 (87) |
| Photo |
| |

| Fox Museum |
|---------------------------------|
| 4.6 (22) |
| Photo |
| |
| |
| |
| Image not found or type unknown |
| Gemini Giant |
| 3.4 (26) |
| Photo |
| |
| |
| |
| Image not found or type unknown |
| Pilcher Park Nature Center |
| 4.7 (727) |
| Photo |

Isle A La Cache Museum Pavilion

5 (1)

Driving Directions in Will County

Driving Directions From Honorable Thomas A Dunn to Overhead Door Company of Joliet

Driving Directions From Rockdale to Overhead Door Company of Joliet

Driving Directions From Will County Law Library to Overhead Door Company of Joliet

Driving Directions From Joliet West High School to Overhead Door Company of Joliet

Driving Directions From Honorable Bennett Braun to Overhead Door Company of Joliet

Driving Directions From MainStay Suites Joliet I-80 to Overhead Door Company of Joliet

Driving Directions From Al's Steak House Restaurant to Overhead Door Company of Joliet

```
https://www.google.com/maps/dir/Clarion+Hotel+%26+Convention+Center+Jo88.1258886,14z/data=!3m1!4b1!4m14!4m13!1m5!1m1!1sChIJW-qXpHlhDogRdJpM_mm3mqc!2m2!1d-88.1258886!2d41.5137431!1m5!1m1!1sChIJLWV_oV9hDogRGyjUaaoTEjk!2m2!1d-88.106331!2d41.5069115!3e0
```

https://www.google.com/maps/dir/Honorable+Thomas+A+Dunn/Overhead+Do88.0822783,14z/data=!3m1!4b1!4m14!4m13!1m5!1m1!1sChIJ4ykaz7dmDogRdBGf88.0822783!2d41.5244092!1m5!1m1!1sChIJLWV_oV9hDogRGyjUaaoTEjk!2m2!1d-88.106331!2d41.5069115!3e2

https://www.google.com/maps/dir/The+Haley+Mansion/Overhead+Door+Com/88.0916596,14z/data=!3m1!4b1!4m14!4m13!1m5!1m1!1sChIJr-rdFkthDogRLc6io_9nPSI!2m2!1d-88.0916596!2d41.5223571!1m5!1m1!1sChIJLWV_oV9hDogRGyjUaaoTEjk!2m2!1d-88.106331!2d41.5069115!3e1

https://www.google.com/maps/dir/Pep+Boys/Overhead+Door+Company+of+Je88.127089,14z/data=!3m1!4b1!4m14!4m13!1m5!1m1!1sChIJDZbetnVhDogRcQM-kE2YvsQ!2m2!1d-88.127089!2d41.521285!1m5!1m1!1sChIJLWV_oV9hDogRGyjUaaoTEjk!2m2!1d-88.106331!2d41.5069115!3e3

https://www.google.com/maps/dir/Will+County+Sheriff+Department/Overhead 88.0822795,14z/data=!3m1!4b1!4m14!4m13!1m5!1m1!1sChIJ4ykaz7dmDogReYP6 88.0822795!2d41.5244193!1m5!1m1!1sChIJLWV_oV9hDogRGyjUaaoTEjk!2m2!1d-

88.106331!2d41.5069115!3e0

https://www.google.com/maps/dir/Al%27s+Steak+House+Restaurant/Overhead88.1306966,14z/data=!3m1!4b1!4m14!4m13!1m5!1m1!1sChIJmbH_IJ5hDogR7vD588.1306966!2d41.5218385!1m5!1m1!1sChIJLWV_oV9hDogRGyjUaaoTEjk!2m2!1d-88.106331!2d41.5069115!3e2

https://www.google.com/maps/dir/Joliet/Overhead+Door+Company+of+Joliet/88.0817251,14z/data=!3m1!4b1!4m14!4m13!1m5!1m1!1sChIJfT027GtFDogRQsBro_88.0817251!2d41.525031!1m5!1m1!1sChIJLWV_oV9hDogRGyjUaaoTEjk!2m2!1d-88.106331!2d41.5069115!3e1

Driving Directions From Gaylord Building Historic Site to Overhead Door Company of Joliet

Driving Directions From Joliet Iron Works Historic Site to Overhead Door Company of Joliet

Driving Directions From Knoch Knolls Nature Center to Overhead Door Company of Joliet

Driving Directions From Joliet Area Historical Museum to Overhead Door Company of Joliet

Driving Directions From Gemini Giant to Overhead Door Company of Joliet

Driving Directions From Lincoln Landing to Overhead Door Company of Joliet

Driving Directions From Route 66 Park to Overhead Door Company of Joliet

https://www.google.com/maps/dir/Joliet+Area+Historical+Museum/Overhead-88.0826722,14z/data=!3m1!4b1!4m14!4m13!1m5!1m1!1sunknown!2m2!1d-88.0826722!2d41.5282926!1m5!1m1!1sChIJLWV_oV9hDogRGyjUaaoTEjk!2m2!1d-88.106331!2d41.5069115!3e0

https://www.google.com/maps/dir/Joliet+Iron+Works+Park/Overhead+Door+C 88.0800332,14z/data=!3m1!4b1!4m14!4m13!1m5!1m1!1sunknown!2m2!1d-88.0800332!2d41.5366495!1m5!1m1!1sChIJLWV_oV9hDogRGyjUaaoTEjk!2m2!1d-88.106331!2d41.5069115!3e2

https://www.google.com/maps/dir/Gaylord+Building+Historic+Site/Overhead+88.057895,14z/data=!3m1!4b1!4m14!4m13!1m5!1m1!1sunknown!2m2!1d-88.057895!2d41.590874!1m5!1m1!1sChIJLWV_oV9hDogRGyjUaaoTEjk!2m2!1d-88.106331!2d41.5069115!3e1

https://www.google.com/maps/dir/Illinois+State+Museum-Lockport+Gallery/Overhead+Door+Company+of+Joliet/@41.588497,-88.0590432,14z/data=!3m1!4b1!4m14!4m13!1m5!1m1!1sunknown!2m2!1d-88.0590432!2d41.588497!1m5!1m1!1sChIJLWV_oV9hDogRGyjUaaoTEjk!2m2!1d-88.106331!2d41.5069115!3e3 https://www.google.com/maps/dir/Joliet+Iron+Works+Park/Overhead+Door+C 88.0800332,14z/data=!3m1!4b1!4m14!4m13!1m5!1m1!1sunknown!2m2!1d-88.0800332!2d41.5366495!1m5!1m1!1sChIJLWV_oV9hDogRGyjUaaoTEjk!2m2!1d-88.106331!2d41.5069115!3e0

Reviews for Overhead Door Company of Joliet

Overhead Door Company of Joliet

Image not found or type unknown
Owen McCarthy

(5)

I called the office just by chance to see if there was an available opening for a service call to repair a busted spring. Unfortunately I didn't catch the name of the person who answere, but she couldn't have been more pleasant and polite. She was able to get a tech to my house in an hour. I believe the tech's name was Mike and he too was amazing. He quickly resolved my issue and even corrected a couple of things that he saw that weren't quite right. I would recommend to anyone and will definitely call on Middleton for any future needs. Thank you all for your great service.

Overhead Door Company of Joliet

Image not found or type unknown Hector Melero

(5)

Had a really great experience with Middleton Overhead Doors. My door started to bow and after several attempts on me fixing it I just couldn't get it. I didn't want to pay on something I knew I could fix. Well, I gave up and they came out and made it look easy. I know what they are doing not to mention they called me before hand to confirm my appointment and they showed up at there scheduled appointment. I highly recommend Middleton Overhead Doors on any work that needs to be done

Overhead Door Company of Joliet

Image not found or type unknown Kelley Jansa



We used Middleton Door to upgrade our garage door. We had three different companies come out to quote the job and across the board Middleton was better. They were professional, had plenty of different options and priced appropriately. The door we ordered came with a small dent and they handled getting a new panel ordered and reinstalled very quickly.

Overhead Door Company of Joliet

Image not found or type unknown Jim Chuporak

(5)

Received a notice the morning of telling me when to expect the men to come and put the door in. he was on time, answered all my questions, worked diligently in the cold. And did an absolutely awesome job. Everything was cleaned up, hauled away from the old door. I am extremely happy with the service I received from the first phone call I made through having the door put in. My wife and I are very, very happy with the door.

Overhead Door Company of Joliet

Image not found or type unknown **Andrea Nitsche**

(4)

Scheduling was easy, job was done quickly. Little disappointed that they gave me a quote over email (which they confirmed was for labor and materials), but when they finished it was just over \$30 more. Not a huge deal, but when I asked why, I was told they gave me an approx cost and it depends on what is needed. I get that in general, however, they installed the door and I gave them my address and pics of the existing prior to getting a quote. I feel like they could have been more upfront with pricing. And just a heads up, it was pricey... Had them change the weather stripping, from ringing my doorbell to pulling out my driveway when done was literally 20 mins,

Ensuring Privacy and Data Security in Smart Door Systems View GBP

Check our other pages:

- Exploring Minimalist Influences in Garage Door Aesthetics
- Identifying Unique Aspects of Contemporary Designs
- Characteristics of Carriage House Style Garage Doors
- Key Functions of Smart Enabled Garage Door Openers
- Factors Affecting Long Term Satisfaction with Chosen Style

Frequently Asked Questions

How can I ensure that the smart garage door system I install has robust privacy and data security measures?

To ensure robust privacy and data security, choose a smart garage door system that uses strong encryption protocols, such as AES-256, for data transmission. Verify if the manufacturer provides regular software updates to address vulnerabilities. Additionally, check if the system offers two-factor authentication (2FA) for added security.

What steps should I take to prevent unauthorized access to my smart garage door system?

To prevent unauthorized access, change default passwords immediately after installation and use strong, unique passwords for your account. Enable 2FA if available and ensure your home Wi-Fi network is secure by using WPA3 encryption. Regularly update both the smart garage app and firmware to protect against potential threats.

Are there specific features in a smart garage door system that enhance its privacy protection?

Yes, look for features such as end-to-end encryption which ensures data is secured from sender to receiver without being intercepted. Systems with local storage options allow you to store video footage locally rather than on cloud servers, reducing exposure risks. Also, consider systems with user-access control settings to manage who can operate or view the device remotely.

Overhead Door Company of Joliet

Phone: +18157256077

City : Joliet

State : IL

Zip: 60436

Address: Unknown Address

Google Business Profile

Company Website: https://overheaddoorjoliet.com/garage-door-repair-romeoville.aspx

Sitemap

Privacy Policy

About Us